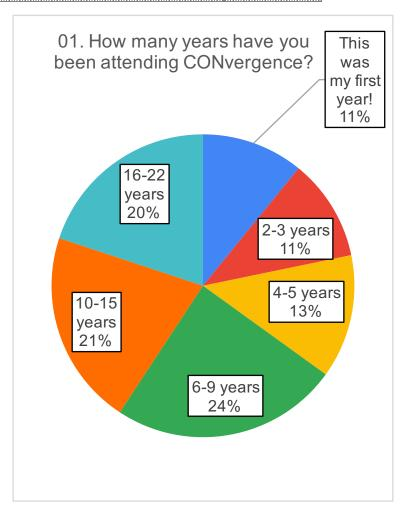
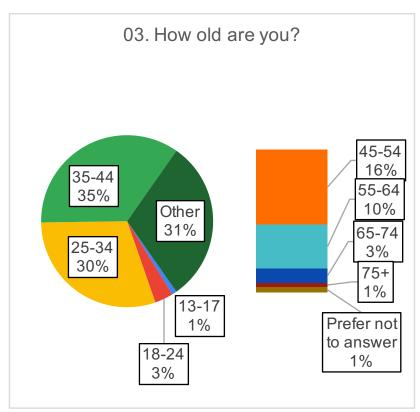
01. How many years have you been attending CONvergence? (n=432)

Response	Count	Percentage
This was my first year!	47	10.88%
2-3 years	47	10.88%
4-5 years	57	13.19%
6-9 years	105	24.31%
10-15 years	90	20.83%
16-22 years	86	19.91%
Grand Total	432	100.00%

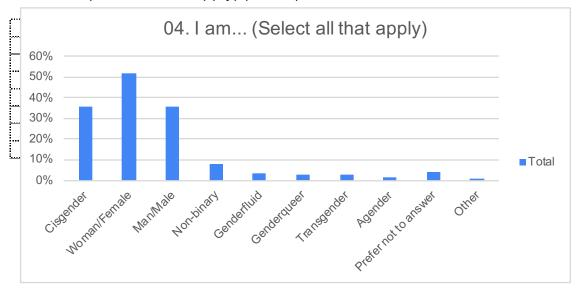


03. How old are you? (n=432)

Age Range	Count	%
13-17	4	0.93%
18-24	15	3.47%
25-34	130	30.09%
35-44	151	34.95%
45-54	69	15.97%
55-64	41	9.49%
65-74	13	3.01%
75+	4	0.93%
Prefer not to answer	5	1.16%
Grand Total	432	100.00%



04. I am... (Select all that apply) (n=432)



Response	# Users	% Users
Cisgender	153	35%
Woman/Female	223	52%
Man/Male	153	35%
Non-binary	35	8%
Genderfluid	16	4%
Genderqueer	13	3%
Transgender	13	3%
Agender	8	2%
Prefer not to answer	17	4%
Other	4	1%

Write-ins

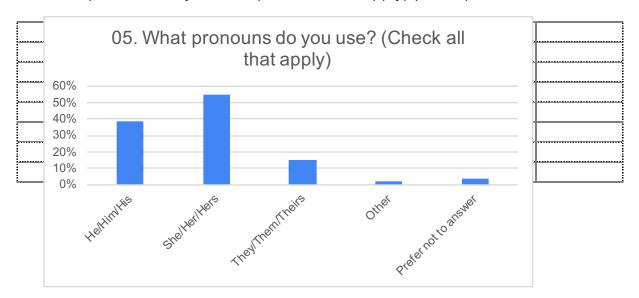
I hate the term "Cis"

What does it matter?

Bothered by the idea that categories such as these are supposed to define people

# Responses Given	# Users	% Users
1	248	57.41%
2	170	39.35%
3	9	2.08%
4	5	1.16%
Grand Total	432	100.00%

05. What pronouns do you use? (Check all that apply) (n=431)



Response	# Users	% Users
He/Him/His	165	38%
She/Her/Hers	237	55%
They/Them/Theirs	65	15%
Prefer not to answer	17	4%
Other	8	2%

# Selected	# Users	% Users
1	378	87.70%
2	44	10.21%
3	9	2.09%
Grand Total	431	100.00%

Write-ins

Dude [or] Bro

I don't care as long as it is said with respect.

other pronouns temporarily

She/Zie

any

e/em/eir

I don't use pronouns.

I use "me/mine". I do not tell others what pronouns to use.

06. How would you describe your race/ethnicity/cultural identity? (check all that apply) (n=430)

Response	# Users	% Users
White/Caucasian	390	91%
Black/African-American/African or African Descent	7	2%
Asian/Pacific Islander/Southeast Asian/Indian	15	3%
Latino/Latina/Latinx/Chicano	10	2%
Native American/First Nations/Indigenous	4	1%
Prefer not to answer	18	4%
Other	9	2%

# Selected Responses	# Users	% Users
1	408	94.88%
2	21	4.88%
3	1	0.23%
Grand Total	430	100.00%

Response

Again - what does it matter?

Ashkenazi

Cajun

Jewish

Middle Eastern

SWANA

I'm a fen

Romani

Several

11. Did you stay in a hotel? (n=428)

Response	Count	
Yes	288	
No	140	
Grand Total	428	
12. Which hotel did you stay in? (n=300)		

Hotel Response	Count
airbnb	1
DoubleTree Suites by Hilton (11th St & LaSalle Ave)	1
Drove from home in Richfield, MN	1
Holiday Inn Express & Suites (11th St & 3rd Ave)	3
Hyatt Regency (Nicolet Mall, CVG HQ)	225
I live within walking distance so stayed at home and walked over.	1
I'm local	1
It was an Air Bnb	1
Millennium (Nicolet Mall, across from Hyatt Regency)	61
Minneapolis Hilton (Marquette & 11th)	1
None	3
The Westin Mpls (on 6th Street)	1
Grand Total	300

14. What transportation did you use to get to and from the convention? (Check all that apply) (n=428)

Response	Number of Respondents	% Responses
My own vehicle	293	68.46%
Carpool	77	17.99%
Bus	33	7.71%
Uber/Lyft/Taxi	40	9.35%
Walk	40	9.35%
Motorcycle	0	0.00%
Bike	13	3.04%
Light Rail	13	3.04%

Number of Responses selected	Number of Responses
0	17
1	327
2	72
3	11
5	1
Grand Total	428

14. What transportation did you use to get to and from the convention? (Check all that apply) (n=428)

Write In Responses

Both parked in the Hyatt lot and drop-off/pick-up by non-attending family but parked the car for the duration and walked every day.

Dropped off by spouse (one day)

Fly in and stayed at Con the entire time

I also towed a trailer during load in and load out of the vendor room.

Metro mobility

partner's vehicle

Dropped off and picked up by spouse

Dropped off and picked up every day by my spouse

dropped off by friend (by car)

Evie Carshare

Friend

Got a ride from a family member

Got a ride from friend. Drop off.

Had a family friend drop me off with a moving van.

Had a friend who didn't attend drive (local to twin cities)

HourCar and Evie.

I was dropped off by my son.

I was dropped off by my wife

my friend gave me a ride

Parental Ride

Rental

Ride from a friend's family member

Ride from family member

15. Where did you park? (Check all that apply) (n=419)

Option	Number	% Responses
Loring ramp (Hyatt Regency)	209	50%
Millennium Ramp (Millenium Hotel)	38	9%
Hilton - 11th Street undergound parking	1	0%
MCTC ramp - Hennepin Ave or Laurel Ave	35	8%
Holiday Inn & Suites – 12th Street Parking	2	0%
Leamington Ramp - 11th St. and 2nd Ave	3	1%
Plaza Municipal Parking Ramp (Convention		
Center)	8	2%
Other Ramp	11	3%
Surface Lot	8	2%
Street parking (with or without meter)	36	9%
I did not need to park	95	23%

Number Chosen	# Responses	% of Responses
0	12	3%
1	365	88%
2	39	9%
3	1	0%
Grand Total	417	100.00%

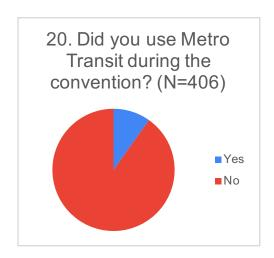
Write-In Responses		
11th and Matquette Ramp		
After using my vehicle to help loading stuff in; I got dropped off		
At home; used a car pool (once) after checking in to return and a bus (once) to fetch my		
Bolero Flats parking area		
DoubleTree Parking Ramp		
Friend's house		
I drove my car back home after unloading then bussed back to the hotel.		
no idea; I'm not from around here. Somewhere a few blocks away		
Parents parking		
Parked at my work downtown so my bike could be out of sight.		
Target public ramp		
took the car home after checking inand bussed back		
Holiday Inn & Suites – 12th Street Parking, We parked next to the Holiday Inn.		
I was dropped off and picked up; either by my partner; or the friend whose Dealer Room		
Left my car at home.		
Parking is not affordable - avoid if you can		
I drove my car back home after unloading then bussed back to the hotel.		
Mar Ten ramp		
vineland at the art center		
MCTC ramp - Hennepin Ave or Laurel Ave		
For the hours before hotel check-in we used street parking close to the hotel		
MarTen parking ramp		
Target public ramp		

18. If you rented a bike or scooter, how easy was it to find one for your return trip? (n=11)

Response	Count
Easy, found one right away	3
Okay, found one, but it took a bit	3
Was difficult to find one	2
Couldn't find one and gave up	3
Grand Total	11

20. Did you use Metro Transit during the convention? (N=406)

		y
Response	Count	Percentage
Positive	40	9.85%
Yes, it was my primary method of transportation	21	5.17%
Yes, just to get around downtown	4	0.99%
Yes, But	15	3.69%
Negative	366	90.15%
No	365	89.90%
No, but	1	0.25%
Grand Total	406	100.00%



Yes, But

Yes, half the time

Yes, once to fetch my car before checkout

Yes, only for Thursday to get downtown, I drove and parked the rest of the days

Yes, to get to and from the couple days before I got a room

Yes, to return to con after taking car home, then to go home to fetch car after con

Used bus/light rail to/from con on Tuesday and Wednesday. Did not need to use during con.

Used the light rail to get to the conference hotel at the start of the con.

Bussed to/from on Wednesday. Had too much stuff to bus as primary transit.

For a quick errand.

I thought I might take the bus up to the river Thursday morning, but I ended up walking.

Once to go to a wedding

to and from the house

Get to and from, but not primary mode.

I tried taking the train once, but after an hour+commute decided to ask for a ride instead. YIKES.

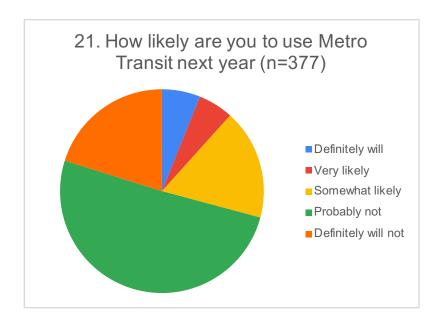
I was dropped off during the convention itself but took a bus and train on the Wednesday of convergence when i volunteered for the setup.

No, But

No, but I'm going to utilize this from now on. However, con staff must be made aware it is not that safe transportation, especially if people wear cosplay.

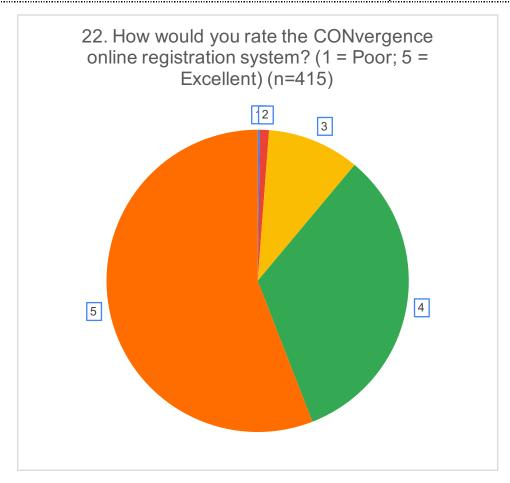
21. How likely are you to use Metro Transit next year (n=377)

Response	Count	Percentage
Definitely will	23	6.10%
Very likely	21	5.57%
Somewhat likely	66	17.51%
Probably not	191	50.66%
Definitely will not	76	20.16%
Grand Total	377	100.00%



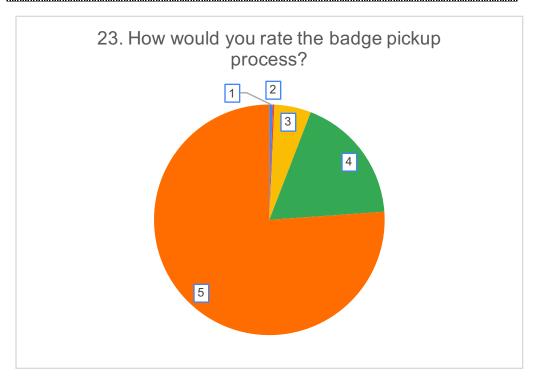
22. How would you rate the CONvergence online registration system? (1 = Poor; 5 = Excellent) (n=415)

Rating	# Respondents	% Respondents
1	1	0.24%
2	4	0.96%
3	41	9.88%
4	137	33.01%
5	232	55.90%
Grand Total	415	100.00%



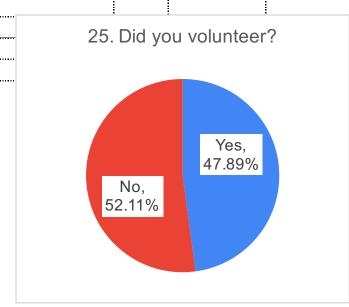
23. How would you rate the badge pickup process? (1 = Poor; 5 = Excellent) (n=427)

Rating	Count	Percentage
1	2	0.47%
2	1	0.23%
3	22	5.15%
4	77	18.03%
5	325	76.11%
Grand Total	427	100.00%



25. Did you volunteer? (Including helping run parties, being a panelist, or performing) (n=426)

Response	Count	
Yes	204	
No	222	
Grand Total	426	



32. Did you visit any party rooms this year? (n=428)

Response	Count
Yes	310
No	118
Grand Total	428
 32. Did you visit any party rooms this year?	
No, 27.57%	
Yes, 72.43%	

33. Did you attend any of the daytime activities in the party rooms? (n=423)

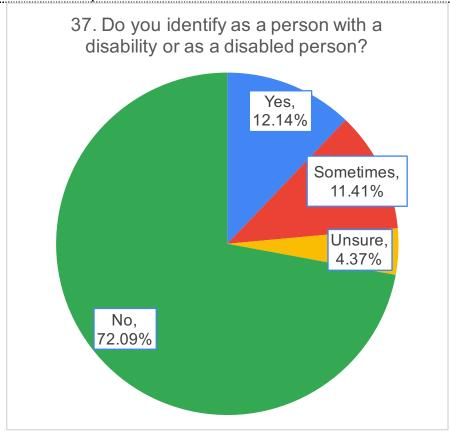
Response	Count
Yes	112
No	231
l didn't know party rooms were open during the day.	80
Grand Total	423
33. Did you attend any of the daytime activities in the party rooms? I didn't know party rooms were open during the day., No, 54.61%	

36. Do you have a disability of any kind? (n=422)

Response	Count
Yes, I have multiple disabilities	16
Yes, I have a disability	107
No, I do not have any disabilities	299
Grand Total	422
	<u> </u>
36. Do you have a disability of any kind?	mn
Yes, I hamultiple disabilitie 3.79% Yes, I have a disability, 25.36%	e es,
No, I do not have any	
disabilities,	
70.85%	

37. Do you identify as a person with a disability or as a disabled person? (n=412)

Response	Count
Yes	50
Sometimes	47
Unsure	18
No	297
Grand Total	412



39. Did you interact with or utilize any of the following Accessibility and Inclusion services? (Check all that apply) (n=373)

Response	# of Users	%
Accessibility & Inclusion information on the CONvergence website	29	7.8%
Accessibility Table staffed by volunteers	17	4.6%
Accessible seating in panel rooms	19	5.1%
ASL Interpreters	0	0.0%
Badge Stickers (Pronouns and/or Accessiblity Communication)	237	63.5%
Open captioning at Opening Ceremonies, Masquerade, and/or Closing Ceremonies, livestreaming and/or on CVG-TV	99	26.5%
None of these	113	30.3%

# Responses Chosen	# of Users
1	368
2	3
3	1
4	1
Grand Total	373

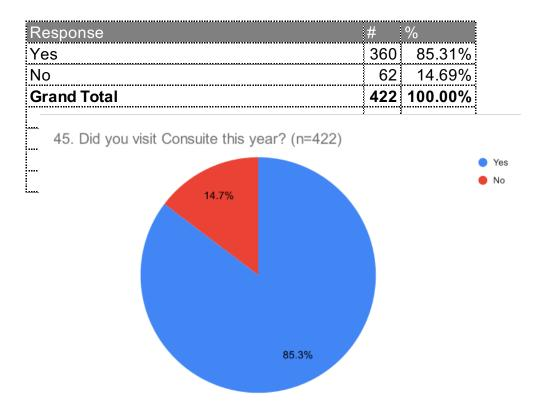
Response
Hearing impaired signs requesting mike use. By the way, many panelists have no clue how to use a mike. Please teach them so they won't refuse to do it properly.
I didn't even ser the ASL team this year. Hope they were available for those who wanted the help
I love the use your mike signs very helpful
Quiet Room
Sensory room was super helpful
Sensory room
Subtitled movies in the Rex Cinema - thank you!
The hotel room tvs could not be turned up very loud and the contv programming was really quiet on the tvs - I could only really follow along to the contv stuff that had captioning.

The Parenting room on the 4th floor

40. Are you likely to use any of these services in the future? (n=379)

Response	Count	Percentage
Yes	192	50.66%
Unsure	99	26.12%
No	88	23.22%
Grand Total	379	100.00%

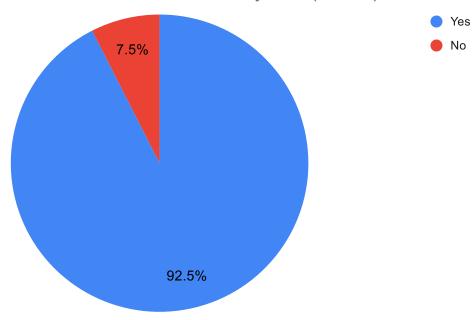
45. Did you visit Consuite this year? (n=422)



48. Did you visit the Dealers Room this year? (n=427)

Response	Count	
Yes	395	
No	32	
Grand Total	427	

48. Did you visit the Dealers Room this year? (n=427)



50. Do you use any of the following? (check all that apply) (n=47)

Response	# Users	% Users
Traditional cigarettes	17	36%
Cigars	13	28%
E-cigarettes	9	19%
Disposable vapes	8	17%
Vape pens	13	28%
Refillable vapes	4	9%
Vape Pods	1	2%
Pipes	0	0%

#Responses Selected	# Users	% Users
0	4	9%
1	29	62%
2	10	21%
3	1	2%
4	2	4%
5	1	2%
Grand Total	47	100%

Selected Write-Ins

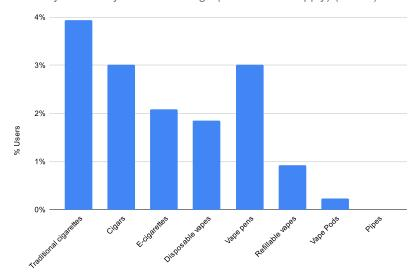
Alcohol

CBD cigarettes

none

None, get rid of the smokers area, too many people just smoking anywhere they want anyways. Be more strict about smoking.

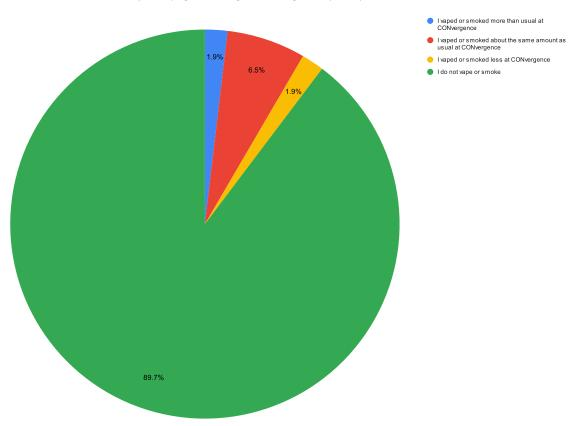




51. Has COVID-19 affected your vaping or smoking at CONvergence? (n=428)

Response	Count	Percentage
I vaped or smoked more than usual at CONvergence	8	1.87%
I vaped or smoked about the same amount as usual at CONvergence	28	6.54%
I vaped or smoked less at CONvergence	8	1.87%
l do not vape or smoke	384	89.72%
Grand Total	428	100.00%





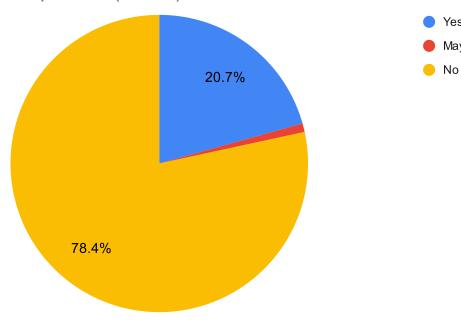
52. Did you visit The Grove (formerly Smokers Paradise) this year? (n=428)

Response	Count
Yes	116
No	312
Grand Total	428
52. Did you visit The Grove (formerly Smokers Paradise) this year? (n=428) 27.1%	 Yes

54. Are you a parent? (n=426)

Response	Count	
Yes	88	
Maybe	4	
No	334	
Grand Total	426	
	÷	

54. Are you a parent? (n=426)



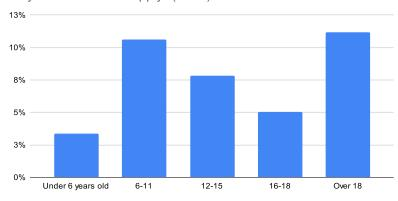
Yes Maybe

55. If you brought your children to CONvergence, how old are they? Check all that apply. (n=179)

Response	# Responses
Under 6 years old	6
6-11	19
12-15	14
16-18	9
Over 18	20
I did not bring my children to CONvergence.	126

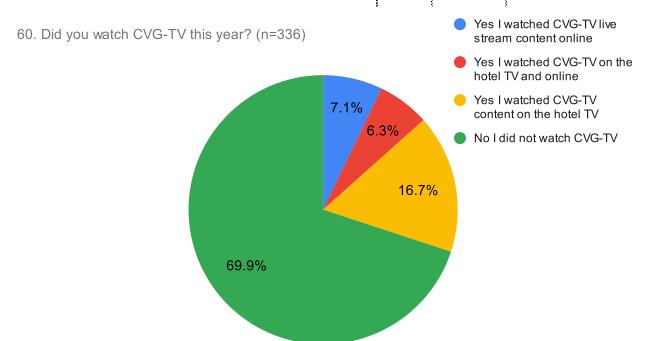
# Responses Selected	# of Users
1	166
2	11
3	2
Grand Total	179

55. If you brought your children to CONvergence, how old are they? Check all that apply. (n=54)



60. Did you watch CVG-TV this year? (n=336)

Response	#	%
Yes I watched CVG-TV live stream content online	24	7.14%
Yes I watched CVG-TV on the hotel TV and online	21	6.25%
Yes I watched CVG-TV content on the hotel TV	56	16.67%
No I did not watch CVG-TV	235	69.94%
Grand Total	336	100.00%

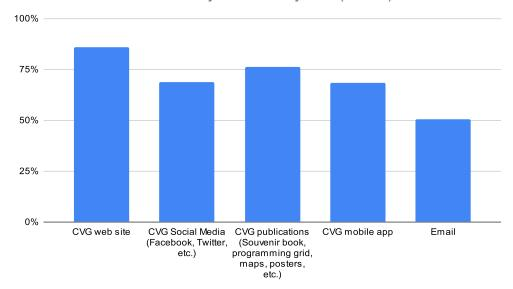


62. Check any of these services you used this year. (n=329)

Service	# Users
CONvergence web site	283
CONvergence Social Media (Facebook, Twitter, etc.)	226
CONvergence publications (Souvenir book, programming grid,	
maps, posters, etc.)	250
The mobile app	225
Email	166

# Responses Selected	# Users
1	24
2	47
3	81
4	96
5	81
Grand Total	329

Which of these services did you use this year? (n=329)



68. Were you aware of the Operations Text number (651-800-1677)?

Response	Count	
Yes	118	
No	214	
Grand Total	332	

68. Were you aware of the Operations Text number (651-800-1677)?

